
Hardware Reverse Engineering

Starbug & Karsten Nohl University of Virginia

Summary

- Critical hardware relies on proprietary security primitives
 - These algorithms can easily be reverse-engineered
 - Their security level is often low



- When designing security, prepare for failure
 - Goal should be low risk of large damage, but not perfect security
 - Publicly reviewed algorithms and independent analysis yield best results

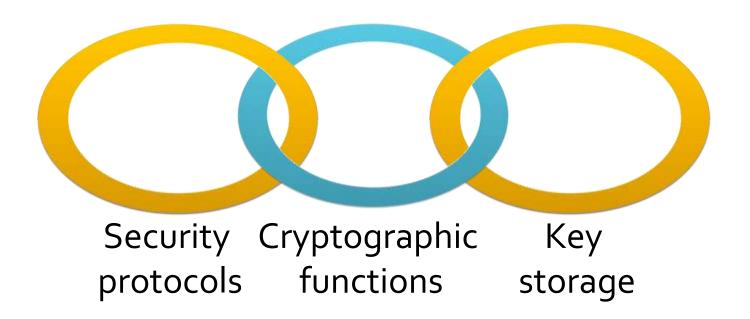
Motivation

- Lots of critical systems rely on secure hardware
 - Smartcards for access control, payment tokens
 - Also: satellite TV cards, car keys, printer cartridges, ...
- Security often considered hard and expensive
 - Hence, often excluded from initial design
 - Protection added after problems arise
 - Patchwork security is harder and more expensive!

Finding security bugs in hardware systems becomes ever easier, threat grows.

Security Definition

- Security is a chain
 - Its strength is determined by the weakest link

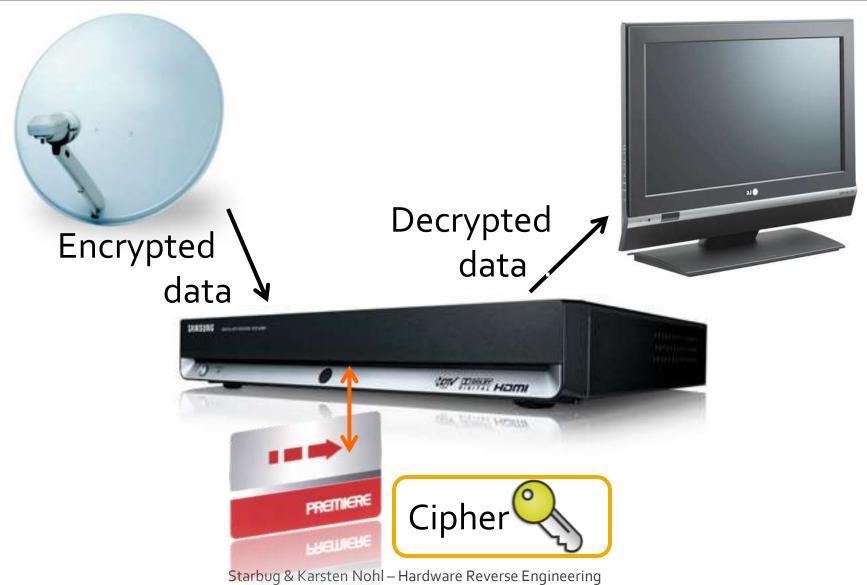




Example: Smart Cards



Example: Satellite TV



Foundation of Hardware Security

- Hardware security relies on
 - a) Key storage




- b) Cryptographic cipher (encryption)
- Many systems fail to acknowledge lack of secrecy in hardware

This talk discusses common weaknesses in secure key storage and proprietary encryption.


Outline

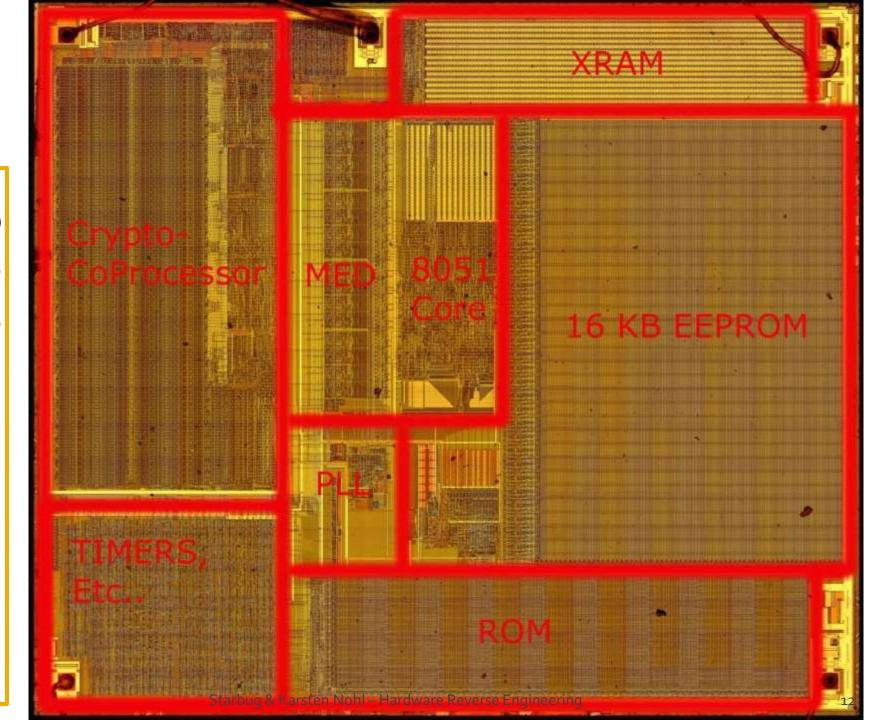
- Reverse-engineering secret algorithms
 - Open chips
 - Find structures
 - 3. Reconstruct circuit
- Impact:
 - Find proprietary encryption
 - Open cryptographic key storage






Microchip Basics








Infineon SLE66 address/data bus, courtesy Flylogic

Understanding Chip Layout

- Analyze chips using "last principles"
 - Principle #1: Chips are structured
 - Crucial for design partitioning and refactoring
 - Principle #2: Chips are designed to be read back
 - Enables prototyping and debugging
- Complement analysis with "first principle"
 - Principle #3: Nothing can be hidden in silicon
 - Chips are self-contained; hence all data, programs, and algorithms are available on the chip

Protection Meshes



Reverse-Engineering Secret Algorithms


Obtaining Chips



Chemically extract chips:

- Acetone
- Fuming nitric acid






Silicon Wafer

Revealing Circuits

Polishing:


- Automated with machine
- Manually with sand paper





- Potential problem: tilt
- Solution: glue chip to block of plastic

Etching with HF (Hydrofluoric Acid)




Starbug & Karsten Nohl – Hardware Reverse Engineering

Imaging Chips

- Simple optical microscope
 - 500x magnification
 - Camera 1 Mpixel
 - Costs < \$1000, found in most labs— or—
- Confocal microscope
 - Colors images by layer
 - Makes structures easy to spot
 - Expensive: > \$10k

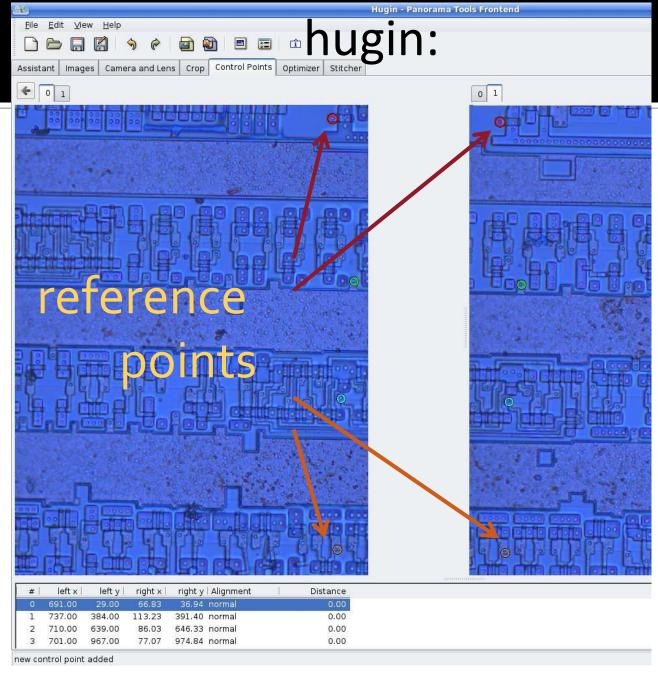


Deluxe Imaging: Confocal Microscope




Stitching Images

- Need to stitch 100x100µm images
- Tool of choice: hugin
- Borrowed from panorama photography





Chip Layers




Cover layer (optional)

Interconnection layers







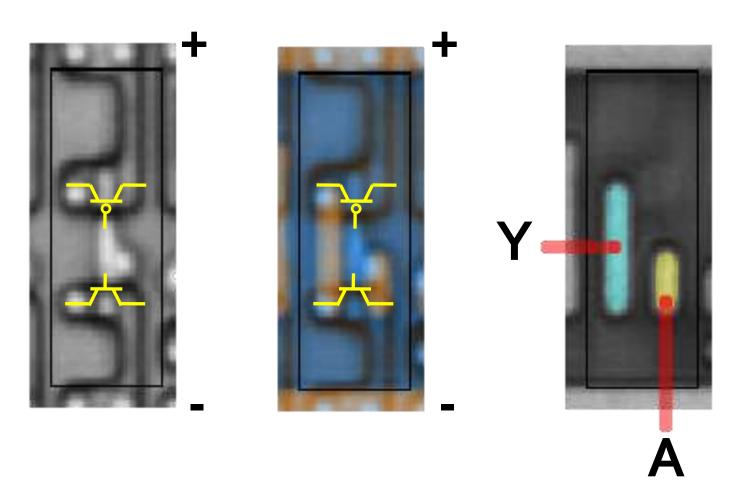
Logic layer



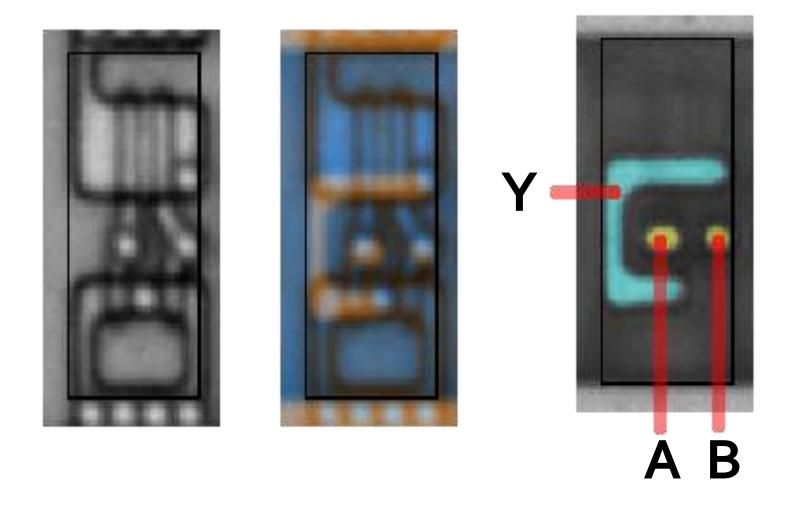


Transistor layer

Logic Gates – Inverter



Logic Gates – 2NOR




The Silicon Zoo


www.siliconzoo.org

- Collection of logic cells
- Free to everyone for study, comparison, and reverseengineering of silicon chips
- Zoo wants to grow—send your chip images!

- <- back to the Silicon Zoo Home
- -- RFID tag, undisclosed manufacturer, early 90s --



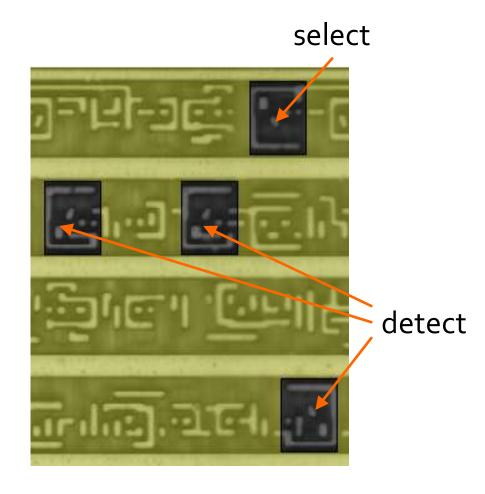
Flip Flop



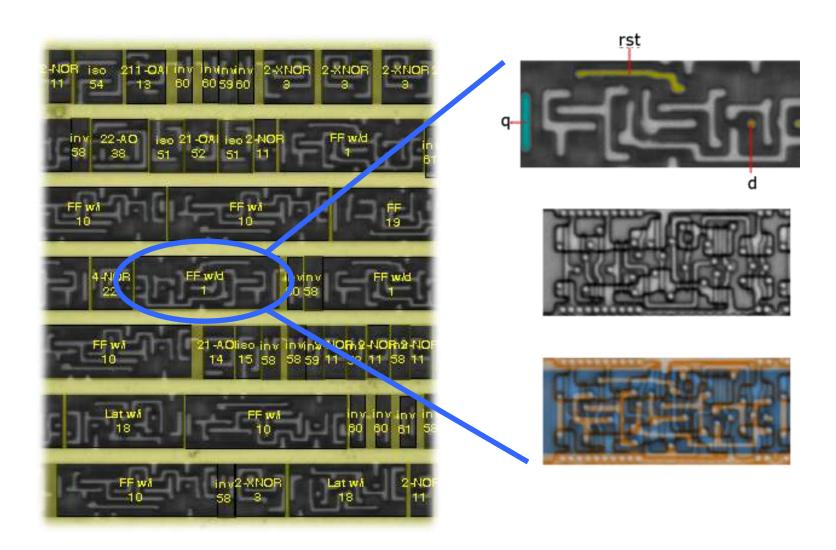
Flip Flop

Standard Cell Library

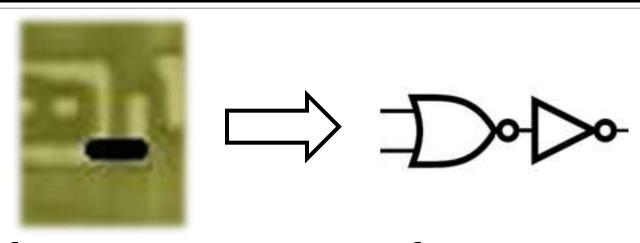
- Logic cells are picked form a library
 - Library contains fewer than 70 gate types
 - Detection automated (template matching using MATLAB)



Automated Cell Detection



Logic Gates Interconnect





- Mifare: 1500 connections for Crypto-1
- DECT: 2000 connections for DSC
- Manually tracing connections
 - Tedious, time consuming
 - Error-prone (but errors easily spottable)
 - Tracing automated by now

Tracing Connections



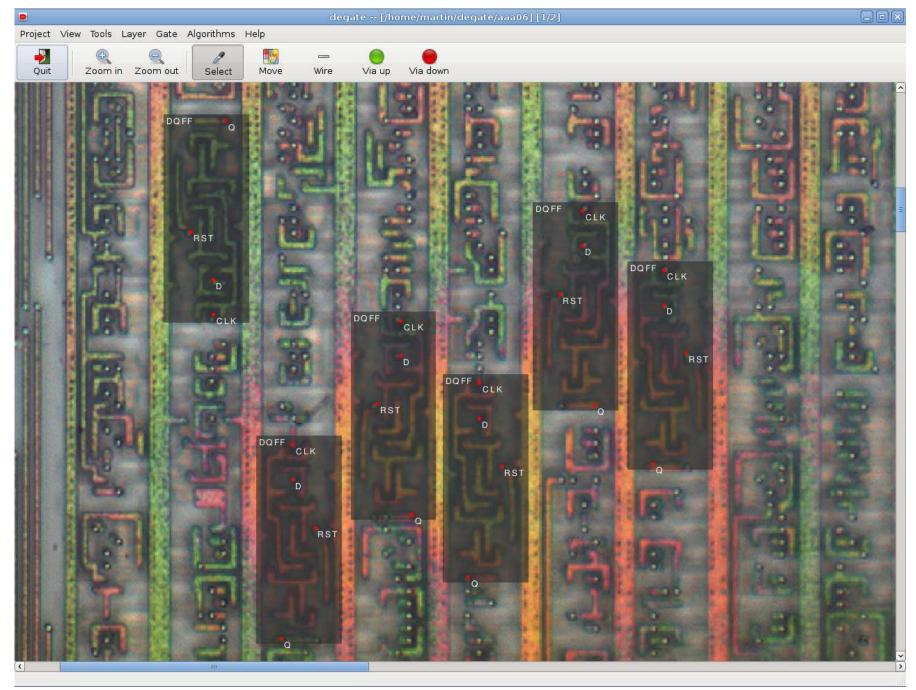
Automated Tracing





Metal wire


Intra-layer via



Starbug & Karsten Nohl – Hardware Reverse Engineering

Countermeasures

- Obfuscated placing and wiring of logic cells
 - May defeat human inspection, but not automated tools



- Dummy cells
 - Makes reversing harder, but not impossible
- Large chips
 - Huge effort, huge rewards?
- Self-destructive chips?
 - May protect secret keys, not secret algorithms

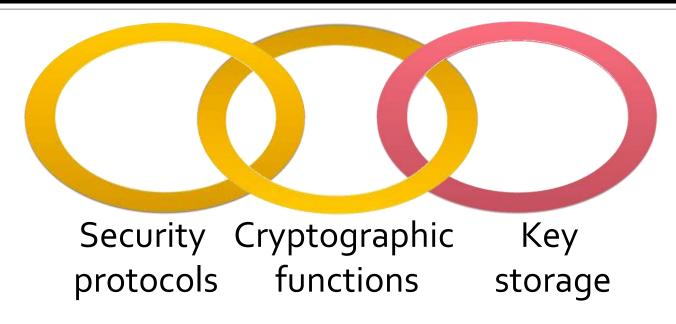
Mifare Classic Break

- Mifare cards uses proprietary Crypto-1 algorithm
 - Never publicly reviewed for 20+ years
- We reverse-engineered algorithm and announce insecurities at 24C3
- Feb/Mar: Reports find Crypto-1 to be strong enough for

a "few more years"

- We releases more details about attacks
 - Final report recommends migration
- April: Dutch researchers publicly demonstrate attacks against Oyster
 - Law suit erupts, free speech prevails
 - Details published in October

Outlook: Next Weaknesses



- Once strong cryptography is used, key storage becomes weakest link
 - More ubiquitous systems typically have more copies of the secret keys in accessible places

Key Storage

- Secret keys can be stored:
 - Online:
 - Keys only stored on central server
 - Expensive setup, long response times
 - Semi-online:
 - Devices receive keys at boot time
 - Keys often stored in DRAM at runtime; bad idea!
 - Offline:
 - Devices "securely" store key copy

Key Derivation

- Secret keys should be
 - Different for every user
 - Requires many different keys
 - Immediately accessible
 - Requires small number of keys



 Best practice: derive user keys from master key; store master key in "key vault"

Secret Key Storage

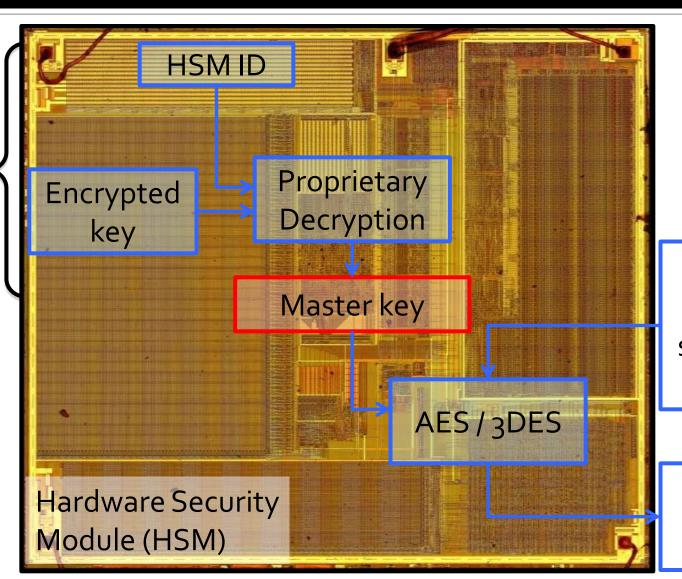
- Hardware Security Modules (HSM)
 - Used in ATMs (cash machine), few smart card readers
 - Use proprietary encryption
 - Hence, can be broken
 - Usually high effort (> \$100.000)
- Secure Access Modules (SAM) are much easier to break
 - Credit card / smart card readers



Key Vault

Everything needed to disclose key is found on chip

Finding secret algorithms might be costly




Card ID, sector,

> Card key

SAM chips

- "Secure" Access Modules are standard microprocessors
 - Low effort to extract master keys
 - SIMs/SAMs are becoming cheaper and less secure!
 - (cell phones are not any better)



Source: Flylogic

Best-Practice Security

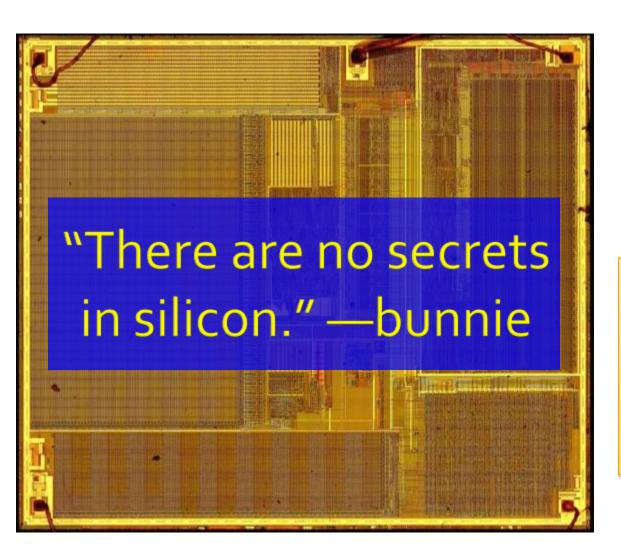
- Guidelines learned from past hacks include:
 - Prepare for security breaks, no measure is perfect
 - Need: redundancy, "layering"
 - Need: migration plan
 - Use standardized security



- Manage risks through threat modeling
 - Find acceptable balance between potential losses and cost of security



Questions?



Karsten Nohl
nohl@virginia.edu
Starbug
starbug@ccc.de